


GLOBAL GAMING REPORT Q3 2022

LOS ANGELES | SAN FRANCISCO | NEW YORK | LONDON | PARIS | MUNICH | BERLIN | DUBAI | SINGAPORE



PROVEN TRACK RECORD IN GAMING M&A AND GROWTH FINANCING ADVISORY

GAMING DEAL TEAM



MICHAEL METZGER in



PARTNER | LOS ANGELES

+1 310 696 4011 michael.metzger@drakestar.com



MOHIT PAREEK



PRINCIPAL | LOS ANGELES

+ 1 310 696 4006 mohit.pareek@drakestar.com





Video Games Developer



























/ DIRT GRID

HAS ACQUIRED

AAA Game Developer

SLIGHTLYMAD







Mobile Gaming









Mobile / Online Gaming

Blockchain Gaming











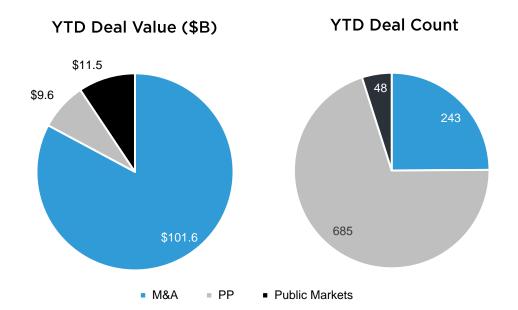


Note: Some transactions executed by current Drake Star Partners employees while employed at other firms

RECORD DEAL ACTIVITY IN GAMING AND ESPORTS!







Note: Public Markets include IPOs, SPACs, and Public Financings

*DRAKE STAR

Note: Deal count includes announced and / or closed M&A, private placement, IPOs, SPACs, and public financing deals Drake Star did not act as financial advisor on transactions listed on this page

2022 YTD September Summary

- 2022 has been a mixed year with some of the largest M&A deals ever in Q1'22 followed by a notable slow-down in Q2'22 due to global macroeconomic challenges. While many gaming stocks traded at record low levels, deal activity picked up some steam in Q3 with a significant increase in M&A and financing volume.
- For the first 9 months of the year, total disclosed deal value was \$123B through 976 announced and/or closed transactions. 954 deals were announced with a \$115B in disclosed total deal value during this period.
- \$102B in announced and/or closed M&A activity across mobile, PC / console and esports including the largest ever gaming acquisition of Activision by Microsoft. Embracer remained the most active consolidator in the industry. PC / console and mobile went head-to-head with 68 and 64 transactions, respectively.
- \$9.6B has been raised through 685 financing rounds for private companies including 15 large \$100M+ raises.
 The most active VCs included Bitkraft, a16z, Galaxy Interactive and Griffin Gaming.
- More than \$3.4B was raised by blockchain / NFT gaming companies with almost half of total amount raised by early-stage companies.

Q3 2022 Summary

- Q3 saw a significant increase in M&A volume to 81 announced deals, up from 70 deals in Q2'22. Unity's announced \$4.4B acquisition of ironSource was the largest deal in the quarter. While the majority of the deal values were undisclosed, many of the top buyers were active including Embracer with 8 deals (Middle-Earth Enterprises, Tripwire, etc.), NetEase (Quantic Dream), Sony (Savage Games, Repeat.gg), Zynga (Storemaven), and Scopely (Stumble Guys).
- Private financings also increased in Q3 to 216 deals, up from 169 financings last quarter. A total of \$2.3B was raised, including large financings for FromSoftware (\$260M from Tencent and Sony), Loot Mogul (\$200M), Limit Break (\$200M) and Animoca (\$185M).
- While the Crypto market continued to be under pressure, investors continued to show strong interest in blockchain gaming companies. Half of the total amount raised and 40% of all financing rounds for private gaming companies were investments in blockchain gaming.
- In public markets, Faze Clan (\$750M valuation) went public through a SPAC while Valofe (\$3.5B valuation) and Asia Innovations Group (\$2.5B valuation) announced new SPAC deals. Technicolor Creative Studios spun off to focus on VFX and games, now listed on the Paris stock exchange at \$1B valuation.

GAMING KEY HEADLINES: Q3 2022

M&A



- In one of the largest deals this quarter, Unity announced its acquisition of ironSource in an all-stock deal for \$4.4B.
- Embracer Group was the most active buyer with 8 acquisitions totaling over \$765M. Embracer acquired The Lord of the Rings video games rights owner Middle-earth Enterprises, as well as Tripwire Interactive, Tuxedo Labs, Tatsu, Bitwave Games, Limited Run Games and Singtrix.
- NetEase acquired Quantic Dream, the maker of games like Detroit: Become Human, Beyond: Two Souls and Heavy Rain.
- Aleksander Chachava, Managing Partner of Leta Capital, acquired gaming developer and publisher MY.GAMES for <u>\$642M</u>.
- Sony acquired Savage Game Studios, PlayStation mobile's first acquisition, and Repeat.gg, an esports tournament platform.
- Chess.com acquired Play Magnus Group, a chess-related e-learning and eSports platform, for \$83M
- Scopely, known for Star Trek: Fleet Command mobile game, acquired battle royale title Stumble Guys from Kitka Games.

















BRANDS

WOLF3D

Fundraising



- FromSoftware, developer of games like Dark Souls and Bloodborne, raised \$260M from Sony and Tencent.
- LootMogul raised \$200M from Gem Global Yield to build sports metaverse platform.
- Limit Break raised \$200M in a round led by Buckley Ventures, Standard Crypto and Paradigm Ventures.
- Animoca brands raised \$185M across two rounds led by True Global, Temasek, Boyu Capital, GGV Capital and others.
- Wolf3D aka Ready Player Me raised \$56M in Series B round led by Andreessen Horowitz.
- Lithosphere (LITHO) GameFi Project Jot Art raises \$55M round led by KaJ Labs, ACP & Psalms Capital.
- Theorycraft Games raised \$50M in Series B round led by Makers Fund, NEA and Andreessen Horowitz.
- Inworld AI raised \$50M in Series A round led by Intel Capital and Section 32.









Public Markets



- Singapore based Asia Innovations Group announced to go public via a SPAC deal with Magnum Opus Acquisitions Limited at a \$2.5B valuation.
- Technicolor Creative Studios spun off to focus on VFX and games, now listed on the Paris stock exchange \$1B.
- Faze Clan went public through a SPAC merger deal with B. Riley Principal 150 Merger Corp. at a valuation of \$725M.
- Tencent acquired 49.9% stake in Guillemot Brothers Limited (5% voting rights), Ubisoft's largest shareholder for \$297M.









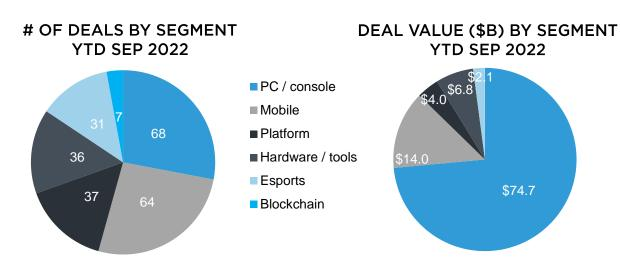




Note: Drake Star did not act as financial advisor on transactions listed on this page

GAMING M&A TRANSACTIONS & VALUATIONS

243 DEALS ANNOUNCED/CLOSED AND \$101.6B IN DISCLOSED DEAL ACTIVITY YTD SEPTEMBER 2022



M&A DEAL VALUATION / MULTIPLES

Oct 2021 – Sep 2022	All Segments
# of Announced and or Closed Deals / # of Disclosed Deals	310 / 99
Disclosed Deal Value (\$B)	\$105.2
Revenue Multiple (Median)	
Total Value (27 deals with reported revenue)(1)	3.2x
At Close (21 deals with reported revenue)(2)	2.4x
EBITDA Multiple (Median)	
Total Value (17 deals with reported EBITDA) ⁽¹⁾	13.7x
At Close (12 deals with reported EBITDA) ⁽²⁾	7.0x

Q321

Q421

Value (\$B) — Deal Count

Q420

Q320

Q121

Q221

Note: Quarterly chart based on date of deal announcement, pie charts based on all announced and/or closed deals H1 2022



Q122

Q222

ACTIVISION

Q322

^{\$85} / zynga 89 81 76 61 ZeniMax^o ironSource MOONTON **S**SUM0 BUNGE ⊗Pico

Note: Deal value not to scale; Bar chart shows announced deals only

⁽¹⁾ Multiples calculated including earn-outs, wherever disclosed

⁽²⁾ Multiples calculated using only closing consideration for private transactions (excluding earn-out wherever disclosed)

GAMING M&A TRANSACTIONS: JANUARY - SEPTEMBER 2022

TOP 15 ANNOUNCED DEALS

TARGET	ACQUIRER	SEGMENT	DATE	DEAL SIZE (\$M)	UPFRONT (CASH + EQUITY)	EARNOUT	TOTAL LTM REV MULTIPLE ⁽¹⁾	AT CLOSE LTM REV MULTIPLE ⁽²⁾	TOTAL LTM EBITDA MULTIPLE ⁽¹⁾	AT CLOSE LTM EBITDA MULTIPLE ⁽²⁾	TARGET COUNTRY
ACTIVISION.	Microsoft	PC / Console	Jan-22	\$68,987.1	\$68,987.1	-	7.8x	-	19.4x	-	
🞢 zynga	12	Mobile	Jan-22	\$12,695.7	\$12,695.7	-	4.5x	-	25.2x	-	
is ironSource	d unity	Hardware / tools	Jul-22	\$4,400.0	\$4,400.0	-	6.0x	-	15.0x	-	*
BUNGIE	SONY	PC / Console	Jan-22	\$3,600.0	\$2,400.0	\$1,200.0	-	-	-	-	
Ø ESL	SAVVY GAMING GROUP	Esports	Jan-22	\$1,050.0	\$1,050.0	-	7.3x	7.3x	-	-	
TRIBIRE IMPRIM +4 Studios	EMBRACER* GROUP	PC / Console	Aug-22	\$765.0^	\$439.0	\$326.0	4.6x	2.6x	10.9x	6.3x	
MY.GAMES	LETO DE	PC / Console	Sep-22	<u>\$642.0</u>	\$642.0	-	-	-	-	-	
ROKIT	INFINITE R E A L I T Y	Esports	Apr-22	<u>\$470.0</u>	\$470.0	-	-	-	-	-	
\$ BLACK SHARK	Tencent	Hardware / tools	Jan-22	<u>\$470.0</u>	\$470.0	-	-	-	-	-	
FACE T	SAVVY GAMING GROUP	Esports	Jan-22	<u>\$450.0</u>	\$450.0	-	-	-	-	-	
6w owaves	STILLFRONT	Mobile	Jan-22	<u>\$300.6</u>	\$200.6	\$100.0	3.5x*	2.4x*	10.9x*	7.2x*	*
alictus	Sci <mark>Play</mark> .	Mobile	Mar-22	\$300.0	\$100.0	\$200.0	-	-	-	-	
CRYSTAL DYNAMICS SQUARE ENIX	EMBRACER* GROUP	PC / Console	May-22	\$300.0	\$300.0	-	-	-	-	-	(*)
admix	LAND YAULT	Platform	Jun-22	\$300.0*	\$300.0	-	-	-	-	-	
AXES IN MOTION	Media and Games Invest plc	Mobile	Apr-22	<u>\$173.6</u>	\$52.6	\$126.6	20.9x	6.3x	33.0x	10.0x	



⁽¹⁾ Multiples calculated including earn-outs, wherever disclosed

⁽²⁾ Multiples calculated using only closing consideration for private transactions (excluding earn-

^{*}Q3 2021 LTM Financials

[^] Consolidated deal value and multiples (based on Apr 2022 – Mar 2023 financials) for the 6 companies acquired "Combined valuation of \$300M for Admix and LandVault

GAMING M&A TRANSACTIONS Q3 2022

81 ANNOUNCED DEALS (MAJORITY UNDISCLOSED) AND \$6.2B IN DISCLOSED DEALS















\$52M - \$71M in EBITDA.

Games in separate transactions.



Embracer Group acquired Middle-Earth Enterprises,

Limited Run Games, Tuxedo Labs, Tripwire

The Lord of the Rings. The transactions are

The group also purchased Tatsujin and Bitwave

Interactive, Singtrix and an unnamed target for \$765M expanding their IPs and franchises including

expected to generate \$171M-\$199M in sales and





\$ 765M

- Unity Software Inc. has announced the acquisition of ironSource Ltd., a platform that allows mobile content creators to monetize their apps, for \$4.4B.
- The acquisition would allow creators to streamline every step from the game creation to promoting its growth and monetization.
- The combined company is expected to generate a \$1B run-rate in Adjusted EBITDA by the end of 2024.

- Aleksander Chachava, Managing Partner of Leta Capital, has acquired MY.GAMES from VK for
- console and mobile devices. It has over 150 titles such as War Robots, Warface, Left to Survive, et cetera in its portfolio.
- \$642M.
- MY.GAMES develops and publishes games for PC,
 - QUANTIC DREAM

NetEase acquired Quantic Dream, the maker of

The acquisition is NetEase's first acquisition of a

European studio and considered an important step

player. NetEase was a minority investor in Quantic

towards fulfilling their vision of becoming a global

Beyond: Two Souls and Heavy Rain, for an

undisclosed amount.

Dreams.

narrative games such as Detroit: Become Human,













- mobile game, announced its acquisition of battle royale title Stumble Guys from Kitka Games.
- Stumble Guys is a multiplayer knockout party game with over 20 million daily active players. Scopely aims to extend the company's reach into new games, demographics and markets with the acquisition.





- Sony acquired the Finland based game developer Savage Gaming Studios, a company that focuses on shooter-based games and cooperative playerversus-environment experiences, for an undisclosed amount.
- The acquisition will add Savage Game Studios to Play Station Studios and allow the company to focus on creating games based on new and existing PlayStation IP.

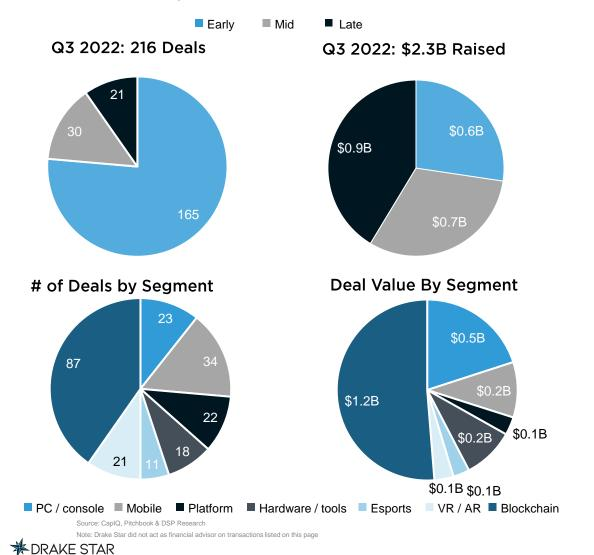
Source: CapIQ, Pitchbook & DSP Research

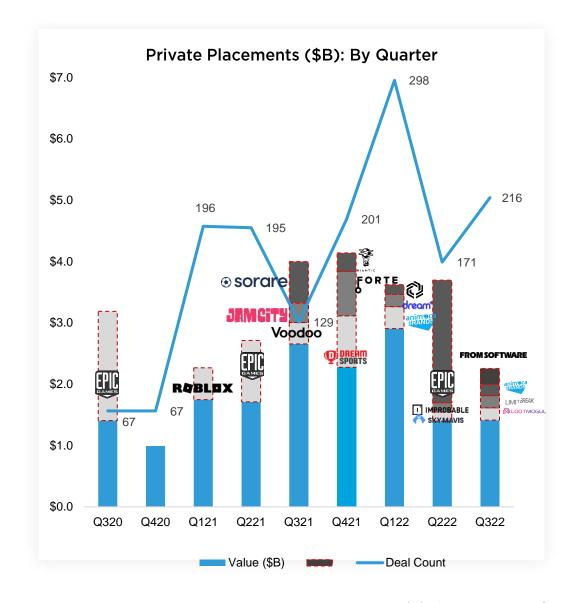
Note: Drake Star did not act as financial advisor on transactions listed on this page



GAMING PRIVATE PLACEMENTS Q3 2022

216 DEALS AND \$2.3B IN DISCLOSED PRIVATE PLACEMENTS

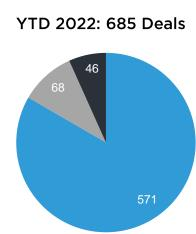




GAMING PRIVATE PLACEMENTS: YTD SEPTEMBER 2022

TOP 15 PRIVATE PLACEMENTS

TARGET	SEGMENT	DATE	DEAL VALUE (\$M)	VALUATION (\$M)	SELECT INVESTORS	TARGET COUNTRY
EPIC	Platform	Apr-22	\$2,000.0	\$31,500.0	Sony, KIRKBI	
FROM SOFTWARE	PC / console	Aug-22	\$260.0	\$857.0	Sony, Tencent	
dream ⁺	Mobile	Jan-22	<u>\$255.0</u>	\$2,750.0	Index Ventures, Makers Fund, Balderton Capital	
thatgamecompany	PC / console	Mar-22	<u>\$160.0</u>	-	TPG, Sequoia Capital	(a)
I IMPROBABLE	VR / AR	Apr-22	<u>\$150.0</u>	\$1,000.0	Andreessen Horowitz, Softbank	
EVERYWHER3	PC / console	Mar-22	<u>\$125.8</u>	\$395.0	Galaxy Interactive, Alignment Growth, Raptor Group	11 11
tripledot	Mobile	Feb-22	<u>\$116.0</u>	\$1,400.0	20VC, Lightspeed Venture, Access Industries	
zupee	Mobile	Jan-22	<u>\$102.0</u>	\$600.0	Nepean Capital, AJ Capital, Matrix Partners	
Parametrix.ai 超复数	Hardware / tools	Jan-22	<u>\$100.0</u>	-	Sequoia Capital, 5Y Capital, Gaorong Capital	
HAEGIN	Mobile	Feb-22	\$83.0	\$829.8	Neptune, Netmarble, NetEase, Kakao Games	
FRVR	Mobile	Mar-22	<u>\$76.0</u>	-	Hiro Capital, Accel, Makers Fund	
S GAMES 24 seven	Mobile	Mar-22	<u>\$75.0</u>	\$2,500.0	Malabar Investment, Tiger Global Management	
№ MOJO	eSports	Mar-22	<u>\$75.0</u>	-	Thrive Capital, Tiger Global Management	
ACCELBYTE	Hardware / tools	May-22	\$60.0	-	Softbank, Sony Interactive Entertainment, Galaxy Interactive, NetEase	

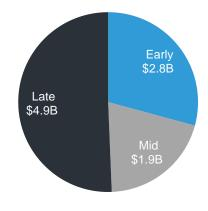


Mid

Late

Early

YTD 2022: \$9.6B Raised

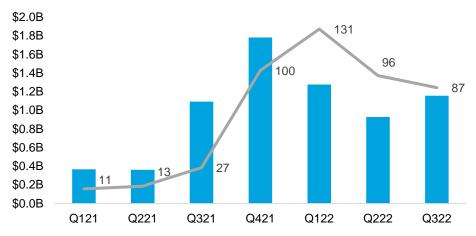




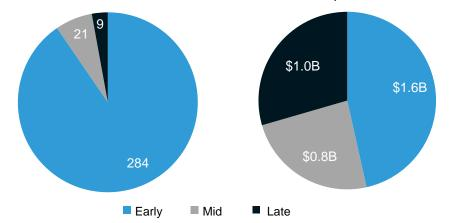
GAMING NFT / BLOCKCHAIN PRIVATE PLACEMENTS

\$3.4B RAISED YTD SEPTEMBER 2022

Gaming NFT / Blockchain Private Placements (\$B)



YTD 2022: 314 Deals YTD 2022: \$3.4B Raised



TARGET	SEGMENT	DATE	DEAL VALUE (\$M)	SELECT INVESTORS	VALUATION (\$M)	TARGET COUNTRY
animaca BRANDS	Games	Jan-22	<u>\$358.9</u>	Liberty City, Sequoia, Mirae Investment	\$5,358.9	*
IMMUTABLE	Protocol	Mar-22	<u>\$200.0</u>	Temasek, Tencent, Animoca	\$2,500.0	
⋈ LOOTMOGUL	Games	Sep-22	<u>\$200.0</u>	Gem Global Yield	-	
LIMIT ³ REAK	Platform	Sep-22	<u>\$200.0</u>	Buckley Ventures, Standard Crypto, Paradigm	\$1,800.0	
anim CCa BRANDS	Games	Jul/Sep-22	<u>\$185.3</u>	10T Holdings, Temasek, Boyu Capital, GGV Capital	\$6,000.0	S
SKY MAVIS AND INTEREST	Games	Apr-22	<u>\$150.0</u>	Binance, Andreessen Horowitz, Paradigm, Accel	-	
EVERYREALM	NFTs, Games	Feb-22	<u>\$60.0</u>	Andreessen Horowitz, Griffin, Lightspeed	\$195.0	
Jol Bed	Platform	Sep-22	<u>\$55.0</u>	Kaj Labs, ACP, Psalms Capital	-	
PROOF	NFTs	Aug-22	<u>\$50.0</u>	Andreessen Horowitz, 776, Flamingo DAO, SV Angel	-	
VeeFriends	NFTs	Jul-22	<u>\$50.0</u>	Andreessen Horowitz	-	
طماعيالاً.	Games	Aug-22	<u>\$46.0</u>	Republic Capital, Animoca, Shima Capital, Griffin	-	
playful	Games	Jun-22	<u>\$46.0</u>	Paradigm, Griffin Gaming Partners, Sabrina Hahn	-	
NSTWORK	Games	May-22	<u>\$46.0</u>	Griffin Gaming Partners, Galaxy Interactive	\$70.0	
xterio	Games	Aug-22	<u>\$40.0</u>	FTX, FunPlus, Makers Fund, Animoca	-	•
1 Irreverent Labs	Games	May-22	<u>\$40.0</u>	Andreessen Horowitz, Solana Ventures, Advancit	\$175.0	
● NEW SIN CITY	Games	Jan-22	<u>\$40.0</u>	Metrix Capital, ZBS Capital, Oddiyana Ventures	-	



GAMING PRIVATE PLACEMENTS Q3 2022

216 DEALS AND \$2.3B IN DISCLOSED PRIVATE PLACEMENTS

FROM SOFTWARE



\$185.3M Raised at \$6B Valuation

- Investors Sony, Tencent
- The funding will be used across two main areas: to expand its global presence and become a larger publisher; to improve game development capabilities by taking for assertive position towards investments into in-house production





- Investors Gem Global Yield
- The new funding will be used to support company's plans to build "athlete-led sports metaverse" in which fans can play games, collect NFTs and interact with virtual stadiums and other virtual properties







- Investors Andreessen Horowitz, Konvoy Ventures, Hartbeat Ventures
- The funding will be used across three main areas: to continue hiring; to expand the platform with more developer tools, including those for monetization and to build more services for creators; to improve cross-environmental capabilities





- Investors Buckley Ventures, Standard Crypto, Paradigm, Coinbase Ventures, FTX, Positive Sum, Anthos Capital, SV Angel, Shervin Pishevar
- Company brings Web3 components into "free-toplay" ecosystem, creating "free-to-own" ecosystem. It allows users mint NFTs without paying a fee. Funding will be used towards the development of studio's first game





- Investors KaJ Labs, ACP, Psalms Capital
- The funding will be used to aid in launching the cross-chain metaverse for the Jot Art play-to-earn "Finesse" game, which has two chapters "Shadow Warriors" and "The Kingdom"



The funding will be to fund strategic acquisitions,

Investors – True Global Ventures, Temasek

Holdings, Boyu Capital, GGV Capital, 10T

Holdings, Liberty City Ventures

animaca BRANDS

Source: CapIQ, Pitchbook & DSP Research

Note: Drake Star did not act as financial advisor on transactions listed on this page



www.drakestar.com

11

GAMING LEAGUE TABLES: ANNOUNCED DEALS

TOP 10 FINANCIAL GAMING INVESTORS YTD SEPTEMBER 2022

VC LEAGUE TABLE - EARLY TO LATE

VC	DEALS	S SELECT INVESTMENTS	STAGE LO	CATION
G BITKRA	FT 33	TIGHTFORGE INWORLD 99WP	Seed to Late	
andreessen horow	itz ²³	WOLF3D PROOF	Early to Late	
GRIFFIN GAMING PARTNEF	21 RS	SPYKE CETWORK	Seed to Late	
GALAX	Y 20	MetaverseGo! GADSME	Early to Late	
/\/\ MAKER	s 17	ANCIENT8 RAMEN VR ALTA	Seed to Late	
SEQUOIA	匹 11	FanClash thatgamecompany thatgamecompany	Seed to Late	
∯vgame:	S 11	DORIAN CANDIVORE WHILE FIRE	Seed to Late	***
Lightspee	ed 10	☆ tripledot ZIGAZ ☐	Early to Late	
Dragonfly Capital	10	EVERYREALM METATHEORY	Seed to Late	
HIRD CAPITAL	8	FRVR INCREDIBUILD AXIOMATIC.	Seed to Late	

	VC L	EAGUE TABLE - SEED FOC	USED	
VC E	EALS	SELECT INVESTMENTS	STAGE L	OCATION
SHIMA CAPITAL	37	COMMUNITY COMMUNITY	Seed to Early	
PL AY VENTURES	29	SOCIAL FIRST	Seed to Early	
INFINITY VENTURES CRYPTO	26	LEGISLE OF C2X @ mirror world	Seed to Early	
♠ SP∧RT∧N	23	Digital Entertainment Asset Pte.Ltd. © S@LCHICKS	Seed to Early	
Sfermion	16	atmos lab BREEDERDAD	Seed	
$L \!$	16	POLEMOS METADERBY mirrorworld	Seed to Early	*
SOLANA VENTURES	15	1 Irreverent Labs Guild SCIP	Seed	
NGC ventures	15	EVERYREALM MIXINGB	Seed to Early	
	14	CROSS THE AGES	Seed to Early	
DOUBLE	13	ajuna 🤿	Seed to Early	*

Source: CapIQ, Pitchbook & DSP Research



NFT / BLOCKCHAIN GAMING LEAGUE TABLES

TOP 10 INVESTORS YTD SEPTEMBER 2022

	ı	NVESTOR LEAGUE TABLE	i	
INVESTOR	DEALS	SELECT INVESTMENTS	FOCUS	LOCATION
animaca BRANDS	61	IMMUTABLE 9 PLANETARIUM COMMUNITY	Seed to Late	*
SHIMA (CAPITAL	34	BoG & CONSID	Seed to Early	
FTX ALAMEDA RESEARCH	30	** xterio (1) Perion DAO	Seed to Early	*
GUILD	25	CALAXY MAVIA CRYPTO RAIDERS	Seed to Early	
INFINITY VENTURES CRYPTO	25	SEPICLEAGUE Walker MKARMAVERSE	Seed to Early	
😋 polygon	25	CROSS THE AGES double jump	Seed to Early	
# SPARTAN	21	Digital Entertainment Asset Pte.Ltd.	Seed to Early	
$L { m igcelowder}$ capitai	_ 15	COLIZEUM BULLIEVERSE	Seed to Early	
SOLANA VENTURES	14	☐ Irreverent Labs WETAVERSE. → DNABLOCK	Seed to Early	
PL	13	FRACTAL SHYPERSONIC C2X	Seed to Early	

NCED BLO	CKCHAIN /	GAMING / NI	FT FUNDS
FUND MOUNT (\$M)	DATE	FOCUS	LOCATION
<u>\$4,500</u>	May-22	Crypto, Web3	
<u>\$2,500</u>	Jan-22	Gaming, DeFi	
<u>\$750</u>	Mar-22	Gaming	
<u>\$600</u>	May-22	Gaming	
<u>\$500</u>	Jun-22	Blockchain/Web3	
<u>\$500</u>	Mar-22	Gaming, Media	
<u>\$500</u>	Jun-22	Gaming, NFT	
<u>\$450</u>	Aug-22	Web3, DeFi	
<u>\$430</u>	Jul-22	Crypto	
<u>\$340</u>	Feb-22	Gaming	
	FUND MOUNT (\$M) \$4,500 \$2,500 \$750 \$600 \$500 \$500 \$450 \$430	FUND MOUNT (\$M) DATE \$4,500 May-22 \$2,500 Jan-22 \$750 Mar-22 \$600 May-22 \$500 Jun-22 \$500 Mar-22 \$500 Jun-22 \$450 Aug-22 \$430 Jul-22	MOUNT (\$M) DATE FOCUS \$4,500 May-22 Crypto, Web3 \$2,500 Jan-22 Gaming, DeFi \$750 Mar-22 Gaming \$600 May-22 Gaming \$500 Jun-22 Blockchain/Web3 \$500 Mar-22 Gaming, Media \$500 Jun-22 Gaming, NFT \$450 Aug-22 Web3, DeFi \$430 Jul-22 Crypto



GAMING LEAGUE TABLES: ANNOUNCED DEALS

TOP 10 STRATEGIC BUYERS YTD SEPTEMBER 2022

	BUYERS LE	AGUE 1	ΓABLE
COMPANY	DISCLOSED DEAL VALUE (\$M)	# OF DEALS	SELECT DEALS
EMBRACER* GROUP	\$1,065.9	14	WAVE CRYSTAL SQUAREENIX.
Tencent	\$530.0	7	SYBO Troileix SBLACK SHARK
anim Ca BRANDS	\$54.2	5	eden weplay.media
SONY	\$3,600.0	4	BUNGIE HOURD Hoven Entertainment Studies Inc.
Microsoft	\$68,987.1	3	ACTIVISION PROLETARIAT
12	\$12,695.7	3	** zynga* Storemaven NanoTribe*
team?	\$215.5	3	astragon HELL LET LOOSE (HE LABE)
nexters	\$143.0	3	CUBIC RIBAMES ROYAL ARK
MIANTIC	-	3	NZXR SPOT STH WALL
SAVVY GAMING CROUP	\$1,500.0	2	ØESL FACET

Source: CapIQ, Pitchbook & DSP Research Note: Deal value only includes publicly disclosed transaction values Drake Star did not act as financial advisor on transactions listed on this page





GAMING PUBLIC MARKETS

STOCK PERFORMANCE



Source: CapIQ, Pitchbook & DSP Research, as of September 30, 2022



PUBLIC MARKET VALUATIONS

ONLINE / MOBILE GAME DEVELOPERS & PUBLISHERS

COMPANY NAME North America / Europe - Mobile Focu	TICKER	COUNTR	RY LTM	PRICE	MCAP	EV	REVENUE LTM	EBITDA LTM	EV/RE	EVENUE NTM	EV/E LTM	BITDA NTM	PRICE/E	ARNINGS NTM	REVENUE LTM	GROWTH NTM	EBITDA LTM	GROWTH NTM	EBITDA / REV LTM
Playtika	PLTK	IL	30-Jun-22	\$9.39	\$3.874.7	\$5,164.6	\$2,621,4	\$610.8	2.0x	1.9x	8.1x	5.5x	12.9x	13.0x	5%	1%	-19%	53%	23.3%
Stillfront Group	SF	SE	30-Jun-22	\$2.16	\$1,110.9	\$1,416.9	\$662.3	\$162.3	2.3x	2.1x	9.2x	5.6x	17.8x	7.0x	30%	12%	16%	68%	24.5%
Modern Times Group	MTG B	SE	30-Jun-22	\$6.66	\$833.6	\$179.5	\$630.8	\$84.3	0.3x	0.3x	2.2x	1.3x	NM	38.9x	82%	-7%	42%	72%	13.4%
Azerion	AZRN	NL	30-Jun-22	\$6.86	\$767.0	\$939.7	\$426.6	\$8.5	2.3x	1.9x	73.6x	12.7x	NM	74.9x	108%	25%	36%	NM	2.0%
Rovio	ROVIO	FI	30-Jun-22	\$5.58	\$421.1	\$247.5	\$328.0	\$47.3	0.8x	0.8x	5.3x	5.7x	13.0x	12.5x	15%	0.2%	22%	1%	14.4%
Huuuge	HUG	US	30-Jun-22	\$4.62	\$367.4	\$210.2	\$343.9	\$54.1	0.7x	0.6x	4.0x	3.4x	11.7x	9.1x	-5%	-4%	104%	13%	15.7%
SciPlay	SCPL	US	30-Jun-22	\$11.76	\$277.9	\$441.8	\$619.1	\$172.6	0.7x	0.6x	2.6x	2.1x	16.1x	11.3x	3%	13%	4%	21%	27.9%
Media and Games Invest	M8G	MT	30-Jun-22	\$1.55	\$246.6	\$597.9	\$326.6	\$50.7	2.0x	1.9x	11.8x	6.6x	14.9x	10.6x	48%	4%	23%	90%	15.5%
Ten Square Games	TEN	PL	30-Jun-22	\$19.74	\$143.4	\$127.3	\$126.7	\$29.1	1.1x	1.2x	4.8x	6.1x	7.4x	8.4x	-13%	-9%	-36%	21%	23.0%
G5 Entertainment	G5EN	SE	30-Jun-22	\$17.12	\$150.4	\$129.2	\$129.7	\$30.7	1.1x	1.0x	4.4x	4.0x	10.7x	8.5x	0%	10%	41%	15%	23.7%
East Side Games Group	EAGR	CA	30-Jun-22	\$1.27	\$103.9	\$97.2	\$87.7	\$2.2	1.2x	0.8x	44.2x	18.5x	8.9x	19.4x	36%	42%	-76%	152%	2.5%
Flexion Mobile	FLEXM	GB	30-Jun-22	\$1.42	\$73.0	\$63.7	\$59.1	\$0.0	1.2x	0.7x	47.8x	6.9x	NM	21.3x	0%	62%	NA.	NA	NA NA
Popreach	POPR	CA	31-Dec-20	\$0.23	\$62.8	\$76.8	\$18.0	\$2.5	4.6x	0.6x	30.1x	5.0x	NM	48.5x	NA	NM	NA	NM	13.7%
MAG Interactive	MAGI	SE	31-May-22	\$1.73	\$45.9	\$37.9	\$34.8	\$4.2	1.2x	1.3x	8.2x	5.1x	18.4x	20.9x	11%	-6%	NM	100%	12.2%
WAS Interactive	WAOI	- OL	31-Way-22	ψ1.75	Ψ-0.5	Ψ57.5	ψ04.0	Ψτ.Δ	1.2	1.07	0.27	J. 1X	10.47	20.37	1170	-070	INIVI	10070	12.270
								Average	1.5x	1.1x	18.3x	6.3x	13.2x	21.8x	27%	11%	13%	55%	15.1%
								Median	1.2x	0.9x	8.1x	5.6x	12.9x	12.8x	15%	4%	19%	53%	15.0%
								Woodan	1.2	0.07	0.17	0.0X	12.0%	12.00	1070	470	1070	0070	10.070
North America / Europe - PC / conso	le Focused																		
Activision Blizzard	ATVI	US	30-Jun-22	\$74.34	\$58,156.7	\$51.032.7	\$7,644.0	\$2.503.0	6.7x	5.7x	19.6x	13.8x	31.1x	21.9x	-14%	17%	-26%	47%	32.7%
				· ·		* - /		* /											
Electronic Arts	EA	US	30-Jun-22	\$115.71	\$32,172.6	\$32,000.6	\$7,207.0	\$1,762.0	4.4x	3.9x	17.0x	10.3x	36.7x	15.3x	26%	14%	54%	77%	24.4%
Take-Two Interactive	TTWO	US	30-Jun-22	\$109.00	\$18,169.3	\$20,544.8	\$3,793.9	\$752.5	5.4x	3.2x	25.6x	15.7x	69.8x	21.8x	13%	68%	-11%	74%	19.8%
Embracer Group	EMBRAC B	SE	30-Jun-22	\$5.98	\$7,423.8	\$8,571.9	\$2,297.9	\$453.8	4.0x	2.3x	18.7x	6.6x	NM	10.4x	NA	73%	NA	63%	19.7%
Ubisoft	UBI	FR	31-Mar-22	\$27.77	\$3,409.8	\$4,017.4	\$2,360.8	\$466.9	1.9x	1.7x	8.7x	3.7x	43.6x	13.5x	-4%	15%	-53%	138%	19.8%
CD Projekt	CDR	PL	30-Jun-22	\$20.25	\$2,039.5	\$1,847.3	\$177.0	\$66.1	11.5x	11.2x	30.5x	20.7x	46.5x	32.4x	-65%	2%	-74%	48%	37.4%
Keyword Studios	KWS	IE	30-Jun-22	\$25.61	\$1,970.0	\$1,888.1	\$621.7	\$107.7	3.3x	2.8x	17.2x	14.4x	45.4x	24.6x	36%	14%	51%	30%	17.3%
Paradox Interactive	PDX	SE	30-Jun-22	\$16.00	\$1,689.6	\$1,649.7	\$157.6	\$85.0	11.3x	8.9x	20.2x	14.1x	44.6x	30.9x	-5%	27%	30%	49%	53.9%
Team17 Group	TM17	GB	30-Jun-22	\$4.15	\$595.5	\$541.8	\$125.9	\$41.8	4.7x	3.7x	13.9x	10.5x	23.4x	15.6x	23%	28%	14%	34%	33.2%
Frontier Developments	FDEV	GB	31-May-22	\$14.91	\$580.7	\$560.7	\$143.7	\$17.9	4.4x	3.7x	35.4x	10.3x	56.5x	27.4x	26%	19%	-33%	242%	12.5%
PlayWay	PLW	PL	31-Mar-22	\$56.57	\$373.4	\$330.7	\$58.8	\$39.1	6.7x	6.0x	9.6x	9.5x	13.8x	13.1x	41%	12%	32%	6%	66.4%
Devolver Digital	DEVO	US	30-Jun-22	\$0.82	\$362.2	\$294.2	\$104.7	\$20.0	3.1x	2.1x	14.7x	9.4x	NM	17.0x	NA	37%	NA	58%	19.1%
Nacon	NACON	FR	31-Mar-22	\$4.01	\$348.2	\$366.4	\$173.2	\$16.5	2.4x	1.5x	22.2x	4.0x	35.1x	9.5x	-12%	60%	-46%	522%	9.6%
Digital Bros	DIB	IT	30-Jun-22	\$22.18	\$316.3	\$332.3	\$138.2	\$56.6	2.6x	2.3x	6.3x	5.5x	11.5x	11.7x	-11%	12%	-6%	14%	40.9%
tinyBuild	TBLD	US	30-Jun-22	\$1.35	\$274.4	\$235.8	\$62.3	\$21.5	4.1x	3.4x	11.9x	8.6x	23.0x	14.4x	65%	12%	110%	27%	34.5%
Focus Home Interactive	ALFOC	FR	31-Mar-22	\$40.65	\$262.0	\$267.0	\$158.4	\$46.9	1.9x	1.5x	6.5x	4.4x	0.0x	14.7x	-17%	31%	-14%	46%	29.6%
Media and Games Invest	M8G	MT	30-Jun-22	\$1.55	\$246.6	\$597.9	\$326.6	\$50.7	2.0x	1.9x	11.8x	6.6x	14.9x	10.6x	48%	4%	23%	90%	15.5%
Remedy Entertainment	REMEDY	FI	30-Jun-22	\$17.93	\$241.1	\$192.7	\$60.4	\$15.8	3.4x	4.6x	13.0x	60.2x	28.3x	NM	29%	-26%	21%	78%	26.2%
Technicolor Creative	TCHCS	FR	30-Jun-22	\$1.91	\$1,045.3	\$1,260.9	\$837.8	\$146.4	1.5x	1.4x	8.6x	8.6x	NM	38.2x	47%	7%	NA	0%	17.5%
EG7	EG7	SE	30-Jun-22	\$1.35	\$119.3	\$121.4	\$203.3	\$8.2	0.6x	0.7x	9.9x	2.8x	NM	4.6x	112%	-2%	-7%	465%	4.0%
Skonec Entertainment	A276040	KR	30-Jun-22	\$9.05	\$111.9	\$94.8	\$4.4	-\$2.0	24.0x	NA	NM	NA	NM	NA	NA	NA	NA	NA	-45.2%
Thunderful Group	THUNDR	SE	30-Jun-22	\$1.35	\$95.0	\$130.3	\$319.7	\$31.6	0.4x	0.4x	4.2x	3.7x	13.5x	4.7x	4%	0.2%	8%	21%	9.9%
CI Games	CIG	PL	30-Jun-22	\$0.50	\$91.3	\$88.9	\$19.3	\$5.9	5.1x	7.7x	16.0x	13.4x	12.4x	36.9x	27%	-34%	20%	24%	30.5%
Bloober Team	BLO	PL	30-Jun-22	\$3.08	\$59.5	\$54.3	\$14.9	\$5.3	4.0x	NA	11.7x	NA	18.9x	NA	12%	NA	-16%	NA	35.3%
Starbreeze AB	STAR B	SE	30-Jun-22	\$0.08	\$57.7	\$96.5	\$11.8	\$6.4	8.9x	NA	13.2x	NA	NM	NA	-3%	NA	NA	NA	54.5%
Zordix	ZORDIX B	SE	30-Jun-22	\$1.38	\$56.3	\$59.8	\$86.9	\$10.4	0.7x	0.5x	6.2x	3.3x	NM	4.9x	NM	60%	NM	86%	12.0%
Motorsport Games	MSGM	US	30-Jun-22	\$0.57	\$6.7	\$3.2	\$15.7	-\$25.4	0.2x	0.2x	NM	NM	NM	NM	-6%	NA	NA	NA	-162.0%
				*	*-	*-	* -												
								Average	4.8x	3.4x	14.9x	11.3x	28.4x	17.8x	16%	19%	5%	100%	17.4%
								•											
Source: CapIQ, As of September 30, 2022, in	n \$M except share price,	EV/EBITDA an	d P/E multiples less	s than 0 and great	er than 100 are denote	d as NM		Median	4.0x	2.6x	13.2x	8.8x	25.9x	15.0x	12%	14%	0%	49%	19.8%



PUBLIC MARKET VALUATIONS

DEVELOPERS IN JAPAN / KOREA & HARDWARE / PLATFORMS / ADVERTISING / TOOLS

COMPANY NAME	TICKER	COUNTR	RY LTM	PRICE	MCAP	EV	REVENUE	EBITDA	EV/RE	EVENUE	EV/E	BITDA	PRICE/E	ARNINGS	REVENUE	GROWTH	EBITDA	GROWTH	EBITDA / REV
Japan/Korea							LTM	LTM	LTM	NTM	LTM	NTM	LTM	NTM	LTM	NTM	LTM	NTM	LTM
Sony	6758	JP	30-Jun-22	\$64.18	\$79,269.5	\$97,457.6	\$73,413.5	\$14,367.2	1.4x	1.2x	6.8x	7.5x	13.1x	13.1x	7%	15%	20%	4%	19.6%
Nintendo	7974	JP	30-Jun-22	\$40.46	\$47,104.2	\$36,291.0	\$12,364.1	\$4,305.8	3.1x	3.0x	8.7x	9.1x	13.6x	17.9x	-3%	4%	-7%	1%	34.8%
NEXON	3659	JP	30-Jun-22	\$17.64	\$15,272.3	\$11,692.7	\$2,246.6	\$790.0	5.5x	4.4x	16.7x	12.3x	18.3x	19.9x	5%	26%	-10%	28%	35.2%
Krafton	A259960	KR	30-Jun-22	\$146.24	\$6,859.3	\$4,808.6	\$1,476.2	\$608.9	3.6x	3.2x	8.9x	7.2x	15.8x	13.7x	17%	12%	10%	21%	41.2%
Konami Holdings	9766	JP	30-Jun-22	\$46.17	\$6,199.5	\$5.065.2	\$2,230.5	\$648.9	2.4x	2.2x	8.3x	7.4x	17.2x	15.5x	5%	10%	41%	12%	29.1%
Capcom	9697	JP	30-Jun-22	\$25.16	\$5,361.4	\$4,717.1	\$639.2	\$256.9	7.9x	5.5x	19.6x	12.1x	32.1x	21.6x	-28%	44%	-31%	61%	40.2%
Square Enix	9684	JP	30-Jun-22	\$43.06	\$5,152.0	\$4,147.1	\$2,587.0	\$470.9	1.7x	1.7x	9.4x	8.9x	13.2x	15.4x	5%	-1%	35%	5%	18.2%
Ncsoft	A036570	KR	30-Jun-22	\$240.95	\$4.893.0	\$3,696.5	\$2,066.5	\$516.5	2.0x	2.1x	8.0x	7.4x	13.9x	26.3x	22%	-4%	8%	7%	25.0%
Sega Sammy	6460	JP	30-Jun-22	\$13.61	\$3,003.2	\$2,509.1	\$2,410.9	\$323.3	1.1x	0.9x	8.8x	6.1x	12.2x	13.9x	13%	17%	45%	35%	13.4%
NetMarble	A251270	KR	30-Jun-22	\$35.72	\$2,927.1	\$4,133.3	\$2,046,4	\$166.9	2.2x	2.0x	14.1x	18.3x	NM	21.9x	10%	11%	-38%	50%	8.2%
Kakao Games	A293490	KR	30-Jun-22	\$29.70	\$2,419.6	\$3,096.9	\$1,048.2	\$222.5	3.3x	2.7x	4.7x	10.8x	7.5x	15.0x	146%	20%	244%	42%	21.2%
Pearl Abyss	A263750	KR	30-Jun-22	\$32.49	\$1,990.6	\$1,866.3	\$308.6	\$47.7	6.7x	4.7x	38.1x	16.8x	38.8x	22.6x	-3%	42%	-31%	159%	15.5%
DeNA	2432	JP	30-Jun-22	\$12.64	\$1,471.2	\$816.7	\$968.3	\$118.6	0.9x	0.8x	5.7x	6.5x	9.3x	15.6x	-7%	8%	-18%	13%	12.3%
WeMade Entertainment	A112040	KR	30-Jun-22	\$31.89	\$1,066.9	\$1,088.3	\$331.9	\$18.8	3.6x	2.4x	89.6x	23.8x	6.7x	40.1x	99%	51%	-46%	170%	5.7%
Gree	3632	JP	30-Jun-22	\$6.09	\$1,054.6	\$732.7	\$551.2	\$89.2	1.4x	1.4x	8.8x	10.1x	16.3x	20.5x	32%	-0.2%	96%	13%	16.2%
GungHo Online	3765	JP	30-Jun-22	\$15.38	\$951.8	\$225.3	\$737.5	\$219.0	0.3x	0.3x	1.1x	1.1x	7.9x	NA	-7%	-4%	-21%	3%	29.7%
Com2uS	A078340	KR	30-Jun-22	\$53.83	\$639.6	\$724.1	\$475.3	\$39.0	1.7x	1.2x	11.2x	12.4x	7.8x	13.6x	16%	39%	-44%	67%	8.2%
DOUBLEUGAMES	A192080	KR	30-Jun-22	\$30.57	\$519.0	\$467.6	\$464.0	\$148.8	1.1x	1.0x	3.5x	3.2x	11.8x	8.6x	-8%	8%	-18%	7%	32.1%
NHN Entertainment	A181710	KR	30-Jun-22	\$14.97	\$493.0	\$146.7	\$1,582.3	\$112.9	0.1x	0.1x	1.4x	1.3x	14.3x	16.0x	16%	13%	0.4%	10%	7.1%
DoubleDown Interactive	DDI	KR	30-Jun-22	\$9.23	\$457.1	\$217.5	\$339.4	\$36.4	0.6x	0.7x	5.8x	2.3x	18.1x	0.6x	-9%	-6%	-70%	162%	10.7%
GAMEVIL Inc.	A063080	KR	30-Jun-22	\$30.22	\$198.9	\$290.8	\$102.5	\$20.7	3.1x	2.3x	15.6x	11.6x	NM	17.1x	11%	35%	17%	35%	20.2%
JOYCITY	A067000	KR	30-Jun-22	\$2.48	\$169.9	\$217.8	\$135.4	\$10.9	1.8x	1.6x	22.6x	14.7x	NM	22.7x	-12%	11%	-45%	50%	8.1%
Me2on	A201490	KR	30-Jun-22	\$3.07	\$96.1	\$97.1	\$84.9	\$25.0	1.3x	1.4x	4.3x	NA	16.4x	NA	-8%	-10%	-31%	NA	29.5%
Vespa	A299910	KR	30-Jun-22	\$2.20	\$17.2	\$24.6	\$17.6	-\$18.9	1.6x	NA	NM	NA	NM	NA	-63%	NA	NA	NA	-107.5%
					¥=		¥	7.0.0											
								Average	2.4x	2.0x	14.0x	9.6x	15.2x	17.7x	11%	15%	5%	43%	15.6%
								Median	1.7x	1.7x	8.8x	9.0x	13.8x	16.0x	5%	11%	-10%	24%	18.9%
Esports																			
FaZe Holdings Inc.	FAZE	US	30-Jun-22	\$9.68	\$701.9	\$824.1	\$62.2	-\$32.7	13.2x	NA	NM	NA	NM	NA	NA	NA	NA	NA	-52.5%
Skillz	SKLZ	US	30-Jun-22	\$1.02	\$427.6	\$135.1	\$377.7	-\$343.4	0.4x	0.6x	NM	NM	NM	NM	26%	-39%	NA	64%	-90.9%
Enthusiast Gaming Holdings Inc.	EGLX	CA	30-Jun-22	\$0.86	\$129.1	\$126.6	\$154.2	-\$34.5	0.9x	0.7x	NM	NM	NM	NM	58%	26%	NA	87%	-22.4%
Super League Gaming, Inc.	SLGG	US	30-Jun-22	\$0.68	\$25.3	\$22.2	\$17.8	-\$25.6	1.2x	0.9x	NM	NM	NM	NM	NM	35%	NA	11%	-143.3%
Esports Technologies	EBET	US	30-Jun-22	\$1.22	\$20.1	\$47.2	\$44.4	-\$22.4	1.1x	0.6x	NM	67.4x	NM	NM	NM	69%	NM	103%	-50.5%
Astralis	ASTRLS	DK	30-Jun-22	\$0.27	\$15.8	\$13.9	\$11.3	-\$1.0	1.3x	NA	NM	NA	NA	NA	NM	NA	NA	NA	-9.1%
Guild Esports Plc	GILD	GB	31-Mar-22	\$0.02	\$12.4	\$6.2	\$3.4	-\$12.5	2.1x	NA	NM	NA	NM	NA	NM	NA	-48%	NA	-361.8%
Esports Entertainment Group	GMBL	MT	31-Mar-22	\$0.02	\$8.7	\$64.7	\$55.4	-\$28.0	1.2x	1.4x	NM	NM	NM	NM	NM	-15%	NA	54%	-50.6%
Loporto Entertaliment Oroap	OIVIDL	IVII	J1-IVIGI-ZZ	ψ0.12	ψ0.7	ψυτ.ι	Ψ55τ	-ψ20.0	1.4	1.77	I VIVI	14141	I VIVI	INIVI	14101	- 1370	11/7	J+70	-30.070
								Average	2.7x	0.8x	NA	NA	NA	NA	42%	15%	0%	64%	-97.6%
								Median	1.2x	0.7x	NA	NA	NA	NA	42%	26%	0%	64%	-51.5%
									1.24	0.77	1471	1473	1473	1473	7270	2070	070	0.770	01.070



PUBLIC MARKET VALUATIONS

ONLINE / MOBILE GAME DEVELOPERS IN CHINA / INDIA / SE ASIA AND ESPORTS

COMPANY NAME China, South East Asia (US an	TICKER	COUNTRY LTM	PRICE	MCAP	EV	REVENUE LTM	EBITDA LTM	EV/RI	EVENUE NTM	EV/E LTM	BITDA NTM	PRICE/E	EARNINGS NTM	REVENUI LTM	E GROWTH NTM	EBITDA LTM	GROWTH NTM	EBITDA / REV LTM
Tencent Holdings	700	CN 30-Jun-2	2 \$33.94	\$319,767.6	\$338,561.1	\$83,002.9	\$23,085.7	4.1x	4.0x	16.7x	13.5x	12.5x	17.9x	4%	7%	-16%	15%	27.8%
NetEase	NTES	CN 30-Jun-2		\$46,892.5	\$35,535.2	\$13,923.7	\$3,262.1	2.6x	2.5x	10.9x	9.3x	18.8x	16.1x	17%	8%	25%	24%	23.4%
Sea Limited	SE	SG 30-Jun-2		\$31,485.4	\$28,921.0	\$11,753.2	-\$1,718.8	2.5x	1.9x	NM	NM	NM	NM	72%	27%	NA NA	20%	-14.6%
G-bits Network	603444	CN 30-Jun-2		\$2.510.4	\$2,103.5	\$707.9	\$283.2	3.2x	2.7x	7.9x	6.5x	14.2x	10.4x	27%	18%	20%	21%	40.0%
YY	YY	CN 30-Jun-2		\$1,854.5	-\$1,165.1	\$2,534.1	\$283.0	NM	NM	NM	NM	31.0x	42.4x	-0.2%	-4%	NA	0.4%	11.2%
XD Inc.	2400	CN 30-Jun-2		\$962.0	\$695.6	\$435.6	-\$143.2	1.6x	1.3x	NM	NM	NM	NM	5%	30%	NA	88%	-32.9%
NetDragon	777	CN 30-Jun-2		\$982.5	\$626.1	\$1.182.2	\$279.9	0.5x	0.5x	2.2x	2.3x	5.6x	5.0x	19%	12%	-1%	2%	23.7%
iDreamSkv	1119	CN 30-Jun-2		\$636.4	\$879.3	\$395.9	\$12.9	2.2x	2.1x	54.7x	27.1x	NM	36.4x	-11%	14%	-71%	168%	3.3%
HUYA	HUYA	CN 30-Jun-2	2 \$2.22	\$531.1	-\$1,058.3	\$1,570.9	-\$64.7	NM	NM	NM	NM	19.0x	NM	-7%	-12%	NA	16%	-4.1%
Nazara	543280	CN 30-Jun-2		\$527.8	\$457.6	\$90.3	\$11.8	5.2x	3.4x	39.8x	22.8x	NM	56.7x	44%	56%	-1%	75%	13.1%
Archosaur Games Inc.	9990	CN 30-Jun-2		\$288.0	-\$35.7	\$104.0	-\$78.8	NM	NM	NM	NM	NM	NM	-40%	125%	NA	60%	-75.8%
Ourgame	6899	KY 30-Jun-2		\$30.2	-\$0.7	\$23.6	-\$16.1	NM	NA	NM	NA	NM	NA	47%	NA	NA	NA	-68.5%
FingerTango	6860	CN 30-Jun-2	2 \$0.01	\$23.0	-\$79.2	\$108.0	-\$94.9	NM	NA	NM	NA	NM	NA	20%	NA	NA	NA	-87.9%
Digital Hollywood	2022	CN 30-Jun-2		\$16.8	-\$8.3	\$12.9	-\$2.5	NM	NA	NM	NA	NM	NA	-7%	NA	NA	NA	-19.5%
	-		***	*	***													
							Average	2.7x	2.3x	22.0x	13.6x	16.8x	26.4x	14%	26%	-7%	44%	-11.5%
							Median	2.5x	2.3x	13.8x	11.4x	16.5x	17.9x	11%	14%	-1%	21%	-0.4%
China (Shenzhen listed)																		
Quihoo 360	601360	CN 30-Jun-2		\$6,395.2	\$3,449.5	\$1,506.1	\$87.0	2.4x	2.2x	33.0x	19.9x	NM	48.2x	-18%	9%	6%	117%	5.8%
37Games	002555	CN 30-Jun-2		\$5,430.6	\$4,560.3	\$2,503.2	\$604.6	1.9x	1.7x	8.0x	8.2x	10.3x	12.2x	20%	16%	100%	3%	24.2%
Perfect World	002624	CN 30-Jun-2	2 \$1.75	\$3,459.7	\$3,532.6	\$1,229.2	\$126.2	3.1x	2.6x	25.8x	11.6x	18.9x	13.4x	-11%	17%	-2%	156%	10.3%
Beijing Kunlun	300418	CN 30-Jun-2		\$2,048.2	\$2,310.4	\$716.1	\$132.1	3.4x	2.8x	17.2x	10.3x	12.4x	9.5x	9%	21%	NA	80%	18.5%
Kingnet Network	002517	CN 30-Jun-2		\$1,939.6	\$1,722.9	\$507.1	\$193.2	3.6x	3.1x	9.4x	8.3x	15.0x	14.2x	98%	16%	38%	14%	38.1%
Giant Network	002558	CN 30-Jun-2		\$1,536.7	\$1,330.0	\$321.3	\$100.4	4.4x	4.4x	13.9x	8.6x	15.1x	17.2x	6%	0.04%	32%	63%	31.2%
Ourpalm	300315	CN 30-Jun-2		\$1,071.3	\$729.5	\$194.2	\$6.2	4.0x	4.0x	NM	13.5x	NM	29.4x	-23%	-1%	3%	828%	3.2%
Youzu Interactive	002174	CN 30-Jun-2		\$948.5	\$868.2	\$367.4	\$59.7	2.5x	2.0x	14.6x	6.7x	NM	17.6x	-38%	23%	16%	130%	16.3%
Dalian Zeus	002354	CN 30-Jun-2		\$774.5	\$672.0	\$297.1	-\$6.6	2.4x	NA	NM	NA	NM	NA	74%	NA	NA	NA	-2.2%
ZQ Games	300052	CN 30-Jun-2	2 \$2.39	\$627.0	\$635.5	\$52.5	\$4.6	12.9x	12.4x	87.8x	89.4x	NM	NM	8%	4%	9%	64%	8.8%
							Average	4.1x	3.9x	26.2x	19.6x	14.3x	20.2x	13%	12%	25%	162%	15.4%
							Median	3.2x	2.8x	15.9x	10.3x	15.0x	15.7x	7%	16%	12%	80%	13.3%
Handware Blattanes Advantia	to a O To alla																	
Hardware, Platforms, Advertis		110 04 1:10		\$000 400 Z	\$000 000 7	¢00.700.0	C40,000,0	40.00	44.0	07.4	00.4	00.00	0.4.0	000/	400/	000/	0.40/	05.00/
NVIDIA	NVDA	US 31-Jul-2		\$302,139.7	\$296,939.7	\$29,738.0	\$10,680.0	10.0x	11.3x	27.4x	36.4x	39.6x	34.9x	36%	-12%	26%	24%	35.9%
Dell	DELL	US 29-Jul-2		\$25,045.2	\$47,480.2	\$106,957.0	\$8,754.0	0.4x	0.5x	5.2x	4.6x	5.1x	5.2x	20%	-7%	8%	19%	8.2%
Roblox	RBLX	US 30-Jun-2		\$21,388.1	\$19,760.9	\$2,206.4	-\$455.0	9.0x	6.6x	NM F. 2v	58.9x	NM 4.2v	NM F.Ov	57%	36%	NA 20/	174%	-20.6%
Hewlett Packard	HPE	US 31-Jul-2		\$15,414.7	\$26,643.7	\$27,979.0	\$4,655.0	1.0x	0.9x	5.3x NM	4.9x NM	4.3x NM	5.8x	1%	2%	-2%	17%	16.6%
Unity	U LOGN	US 30-Jun-2		\$9,572.9	\$9,635.3	\$1,219.4	-\$502.0	7.9x	6.4x			14.6x	NM 12.6v	31%	23%	NA 400/	101%	-41.2% 15.3%
Logitech	APP	CH 30-Jun-2 US 30-Jun-2		\$7,661.0 \$7,223.0	\$6,625.2 \$9.564.5	\$5,328.9 \$2.922.1	\$813.1 \$566.1	1.3x 3.3x	1.3x 2.9x	8.2x	8.0x 7.4x	14.6x NM	13.6x 22.7x	-8% 35%	-3% 13%	-40%	2% 128%	15.3%
Applovin ASUS	2357	TW 30-Jun-2		\$7,223.0 \$5.467.5	\$9,564.5 \$6.152.1	\$2,922.1	\$1,340,7	0.4x	0.4x	15.7x 4.5x	7.4x 8.5x	4.9x	9.3x	13%	-8%	33% -11%	42%	7.2%
				4 - 7	4 - 7 -	,	4 1	_										
IronSource	IS	IL 30-Jun-2		\$3,496.7	\$3,148.6	\$671.2	\$108.3	4.7x	3.7x	27.3x	11.7x	60.5x	15.6x	49%	27%	28%	149%	16.1%
MSI	2377	TW 30-Jun-2		\$2,857.0	\$2,432.4	\$7,008.3	\$661.8	0.4x	0.5x	3.9x	6.0x	5.7x	9.3x	18%	-18%	21%	34%	9.4%
Acer	2353	TW 30-Jun-2		\$2,067.5	\$1,862.1	\$10,699.4	\$439.5	0.2x	0.2x	4.3x	5.9x	7.2x	11.4x	1%	-10%	-8%	23%	4.1%
Corsair Gaming	CRSR	US 30-Jun-2	2 \$11.35	\$1,087.2	\$1,388.3	\$1,566.3	\$30.5	0.9x	0.9x	24.7x	13.8x	NM	17.0x	-22%	1%	2%	230%	1.9%
							Average	3.3x	3.0x	12.6x	15.1x	17.7x	14.5x	19%	4%	6%	79%	6.0%
•							Median	3.3x 1.1x	3.0x 1.1x	6.7x	8.0x	6.5x	14.5x 12.5x	19%	4% -1%	5%	79% 38%	8.8%
							ivieuran	1.1X	1.18	0.7 X	0.03	V.OX	12.5%	1970	- 1 70	370	30%	0.070



MARKET OUTLOOK

ERA DEFINING YEAR FOR GAMING

- 2022 has been a record year of consolidation, diversification and investments in the industry, and
 we believe that we will continue to see strong M&A and financing activity towards the tail end of this
 year and beyond.
- With a bumper Q1, and a quieter Q2, we saw a notable rebound in Q3 in M&A and financing
 activity. Microsoft and Tencent, two of the largest strategics, publicly reiterated their intention to
 continue acquiring companies and Savvy Group (backed by PIF) plans to heavily invest in gaming
 companies, we are hopeful to see more mega deals in Q4.
- Considering the lower valuation levels of the public companies across global markets, many of the
 public gaming strategics are now more focused on higher quality targets that exhibit strong
 profitability. Listed companies are now under even more pressure to show growth and profitability,
 and we expect a strong volume of smaller and mid-sized M&A deals and a few mega deals going
 forward.
- The large number of new dedicated gaming and blockchain funds continue to invest aggressively in private gaming companies, with about half the gaming deal volume in the blockchain segment. Valuations for top deals will likely stay high, while overall valuations will continue to adjust down.
- IPO / SPAC market for gaming companies has been quiet in the 1H'22 and we saw first activities
 again up in Q3 with Faze Clan SPAC deal, the Valofe and Asia Innovations Group SPAC
 announcement and Technicolor directly listing its gaming and VFX division. As we are only left with
 a quarter in the year, we do not see many new listings in the market but there might be some
 surprise take-private events as private equity firms are attracted by the current lower valuations of
 listed companies.

BUYERS TO WATCH





























DRAKE STAR PARTNERS

A LEADING GLOBAL MEDIA AND TECH M&A INVESTMENT BANK







Drake Star Partners is the marketing name for the global investment bank Drake Star Partners Limited and its subsidiaries and affiliates. In the USA, all securities are transacted through Drake Star Securities LLC. In the USA, Drake Star Securities LLC is regulated by FINRA and is a member of SIPC Drake Star UK Limited (FRN 942020) is an appointed representative of Kession Capital Ltd (FRN582160), which is authorized and regulated by the Financial Conduct Authority. © 2022 Drake Star Partners Limited.

This report is published solely for informational purposes and is not to be construed as an offer to sell or the solicitation of an offer to buy any security. The information herein is based on sources we believe to be reliable but is not guaranteed by us, and we assume no liability for its use. Any opinions expressed herein are statements of our judgment on this date and are subject to change without notice.

All product and company names are trademarks[™] or registered® trademarks of their respective holders. Use of them does not imply any affiliation with or endorsement by them.





